

2021 CEDAR PENSION SCHEME

ANNUAL REPORT AND FINANCIAL STATEMENTS FOR THE YEAR ENDED 31ST DECEMBER, 2021

Contents

PARTICULARS OF SERVICE PROVIDERS / ADVISORS	3
Chairman's remarks	4
REPORT OF THE TRUSTEES	6
Establishment, Nature and the Status of the Scheme	6
Trustees	7
Scheme Membership Statistics	7
Financials	7
Expenses	7
Member Communication	7
Access to Benefit Statements	7
INVESTMENT REPORT	8
Economic and Market Overview	8
Statement of Investment Principles	9
Particulars of Investment Policy	9
Investment Allocation	9
Actual Allocations Compared With Policy Allocations	10
Portfolio Execution and Investment Performance	10
Investment Management Mandates	12
Constituent Funds	12
Performance of Investment Packages	13
Outlook & Portfolio Strategy	13
Statement of Trustees Responsibilities	14
Statutory Requirements	15
INDEPENDENT AUDITOR'S REPORT	16
STATEMENT OF NET ASSETS AVAILABLE FOR BENEFITS AS AT 31ST DECEMBER, 2021	19
statement of changes in net assets available for benefits	20
statement of movement in net assets available for benefits	21
STATEMENT OF CASH FLOWS FOR THE YEAR ENDED 31ST DECEMBER, 2021	22
NOTES TO THE FINANCIAL STATEMENTS FOR THE YEAR ENDED 31ST DECEMBER 2021	23

PARTICULARS OF SERVICE PROVIDERS / ADVISORS

CORPORATE TRUSTEE & SCHEME SPONSOR:

Axis Pension Trust Limited No. 4 Abidjan Link, East Legon Accra Tel No.: 0302-543287 Email: aptl@axispension.com

John Kay & Co 7th Floor, Trust Towers Farrar Avenue, Adabraka

Tel No.: 0302235406

E-mail: jkayal@yahoo.com

Accra

INDEPENDENT AUDITORS:

FUND MANAGERS:

Stanbic Investment Management Services Stanbic Height Plot 215, South Liberation Link Airport City, Accra Tel No.: 0302610690

E-mail: s2stanbic.com.gh

Databank Asset Management Services Ltd. No 61 Barnes Road PMB, Ministries Post Office Tel No.: 0302610610 E-mail: pensions@databankgroup.com

IC Asset Managers 2nd Ridge Link, North Ridge Accra Tel No.: 0302765086 E-mail: info@icassetmanagers.com

CAL Asset Management Services Ltd 6th Floor, World Trade Centre No. 29 Independence Avenue - Accra Tel No.: 0267516024 E-mail: assetmgt@calbank.net

Zenith Bank (Ghana) Limited Zenith Heights No. 31 Independence Avenue Accra Tel No.: 0302 611500 E-mail: custodianservices@zenithbank.com.gh

FUND CUSTODIAN:

3

CHAIRMAN'S REMARKS

Dear Scheme Members,

On behalf of the Board of Trustee of the Cedar Pension Scheme, we will like to welcome you to another successful year of investing your hard earned money to ensure you realize your goal of meeting your retirement objectives. We express our profound gratitude to you and look forward to a stronger relationship this year. We hold in very high esteem our role as fiduciary and always look forward to give an account of our stewardship of your scheme every year through this medium.

This year's letter is even more crucial given the unprecedented economic challenges we are confronted with, exacerbated by continued upward price pressure in basic food commodities and transportation costs. As is always the case, our report will highlight the superiority of long term investing, touching briefly on the macroeconomic context within which the scheme operates and the performance of the scheme.

Each year we extol the virtue of long term thinking as it relates to investing for retirement. This is because majority of our scheme members are investing to finance retirement and therefore their time horizon can span decades. The financial security we seek to help our members achieve is not created overnight. It is a long term endeavor and that informs our investment approach. The Good Book in Psalm 126:6 describes the process of investing succinctly in the following words "We cried on the way to plant our seeds, but we will celebrate and shout as we bring in the crops."

This underscores the usual refrain that investing is hard and delaying consumption is difficult. Setting aside money monthly for a future benefit which is decades away requires a lot of self-discipline and mental fortitude. If investing were easy the street would be littered with very wealthy retirees. We however believe members in our schemes, especially the voluntary Tier 3, who make the deliberate choice not to withdraw their investment or interrupt it unnecessarily stand a greater chance for a pleasurable retirement outcome. The year under review was full of contrast. The first 9 months showed some promising macroeconomic numbers whiles the last quarter saw a significant worsening in key macroeconomic variables. For instance, inflation which began the year at 10.4% touched a year low of 9.0% in July and gradually began to climb, touching 12.6% by year end. The increase in inflation was driven by global supply chain challenges brought on by the corona virus pandemic.

Despite the difficult and volatile macro-economic environment, the average return of the Cedar Pension scheme was 18.01%. This return represents 5.41% return above year end inflation rate of 12.61% as well as 1.55% above benchmark 364 days GOG Treasury bills. Total asset under management represented by the Schemes Net Asset Value (NAV) for year-end December 2021 was GHS337.09million from GHS 250.21 million for year ended 2020.

The year under review also saw the National Pension Regulatory Authority (NPRA) come out with new investment guidelines. The guidelines is aimed at ensuring safety of pension fund assets and achieving fair returns on the funds as well as the following objectives of investment options;

a) enhance the ability of Trustees and Fund Managers to make sound investment decisions; and
b) create an environment that enables pension funds to impact positively on the Ghanaian economy.

The guideline, has introduced three mandatory constituent funds for all Tier 2 Schemes namely, Moderately Aggressive Portfolio, Moderately Conservative Portfolio and Conservative Portfolio. The same can be implemented for Tier 3 schemes albeit not mandatory.

CHAIRMAN'S REMARKS

Thankfully, right from inception Axis Pension Trust had implemented the constituent fund for the Cedar Pension Scheme. This means we are amongst the very first Pension Trustees to meet the NPRA deadline for the implementation of the new constituent fund structure.

The year under review also saw us engage with our clients on multiple forums. To name a few, the Axis Pension Trust Open Forum gave us the opportunity to give account of the stewardship of your money and the Axis Pension Trust Pre-retirement Conference was organized to help clients nearing retirement plan and prepare ahead for their retirement. We continue unabatedly in our retirement planning staff engagement for our clients at their various workplaces. We continue to improve our level of engagements with our clients through technology. Our members can actively engage with us and transact on our online Client Relationship Management (CRM) platform and our USSD short code *1860#. Members can also use these same media to enroll on to our personal pension scheme, the Axis Pension Plan, to supplement their future retirement earnings. On behalf of the Board of trustees, I thank all participating scheme members for your continued trust in our stewardship. Have a great 2022.

Robert Marshall Bennin Chair, Board of Trustees

REPORT OF THE TRUSTEES

The Trustees present their report together with the audited Financial Statements of the Scheme for the year ended 31st December, 2021.

Establishment, Nature and the Status of the Scheme

The Scheme is a defined Contribution Scheme which provides Lump Sum benefits on Retirement and such other ancillary benefits to members who meet the qualifying conditions stipulated under the National Pensions Act, 2008 (Act 766).

The Scheme is a tax exempt pension fund under the National Pensions Act, 2008 (Act 766) and any amendments made to it thereafter. The Scheme's activities are bound by provisions of the National Pensions Act, 2008, (Act 766), Regulations made under it, Guidelines formulated and published and any Board directives that may be issued from time to time as well as the Governing Rules of the Scheme. Trustees of the Scheme are ultimately responsible for administration of the Scheme and their responsibility to the Scheme is established by a Trust Deed and Scheme Governing Rules approved on 1st November 2012. Scheme Governing Rules and Trust Deed both of which are subject to Act 766, form the basis of establishing the Scheme.

Trustees

The current Board of Trustees as well as any changes made during the year are indicated as below:

LICENCE NO.	NAME	POSITION (Member/Independent/Chairman)	DATE OF APPOINTMENT	DATE OF EXIT
NPRA17007	Robert Marshall Bennin	Chairperson	13/10/2017	-
NPRA/MTOPS/12002/15001	Afriyie Oware	Member	12/11/2012	-
NPRA19024	Dorcas Okantey	Member	09/01/2020	-
NPRA17025	Daniel Kwesi Sarpong	Member	13/10/2017	-
NPRA19025	Matthew Mani	Member	28/06/2019	-
NPRA19026	Ato Boateng	Independent Trustee	28/06/2019	-

Scheme Membership Statistics

Movement During The Year:

	2021	2020	2019
Members as at 1st January	42,891	36,015	30,187
Additions	8,063	7,156	6,019
Withdrawals	401	280	191
Members as at 31st December	50,553	42,891	36,015

b. Summary Statistics :

	Deferred Contributors		Transfers Out	Early Withdrawal	Retirement (Statutory)	Retirement (Early)	Permanent Emigration	Incapacitated Members	Death
Numbers	4,962	87	116	-	196	-	62	-	27

Financials

Activity	2021 (GH¢)	2020 (GH¢)	2019 (GH¢)
Contributions	43,950,683	62,637,740	31,258,543
Net Investment Income	49,161,936	24,902,194	21,636,283
Benefits Paid	12,308,523	8,866,034	2,283,342
Assets Under Management	337,086,334	250,214,627	176,383,963

Expenses

All expenses of the Scheme are charged against the Scheme. We confirm that expenses charged and deducted from the Scheme funds are those allowable under the National Pensions Act, 2008 (Act 766), Guidelines on Fees and Charges and any other directives issued by the Authority from time to time.

			2021	2020
Fee Type	Maximum Rate (% p.a.)	Actual Rate (% p.a.)	Amount (GH¢)	Amount (GH¢)
NPRA Fees	0.33	0.33	949,747	664,611
Trustee (Administrator) Fees	1.33	1.15	3,359,574	2,345,160
Pension Fund Custodian Fees	0.25	0.18	507,118	346,942
Pension Fund Mgr. Fees	0.56	0.50	1,429,629	910,039
Audit Fees			21,465	21,262

Member Communication

Scheme information is disseminated through SMS and Emails. Our client access portals on our website and mobile app give our clients access to real time scheme information and tools to plan adequately for retirement. For remote access, you may dial *1860# on MTN and Vodafone or send "hi" to Afrakomah, our WhatsApp chatbot on 026 1860 000 to access our suite of services.

Access to Benefit Statements

Scheme members have a 24-hour online access to their benefit statements via https://cap.axispension.com/crm/ and the Axis Mobile App. Members may use their SSNIT numbers or Axis membership numbers to log on to the platform to view and print statements. All scheme members are encouraged to take advantage of this platform to update themselves with the growth and performance of their retirement savings.

INVESTMENT REPORT

Economic and Market Overview

Global economic growth continued to show signs of recovery from the pandemic owing to combined aggressive monetary and fiscal policy support as well as intensification of vaccination campaigns and the successful implementation of public health measures, especially in advanced and developed economies. The downside has however been the unbalanced nature of economic recovery in emerging and frontier economies on account of vaccine inequity - leading to slower vaccination progress - and more muted policy support from their respective central banks and fiscal authorities due to lack of fiscal space and an often fragile local currency.

For all the hope and optimism of a buoyant 2021 as economies' opened up, rising inflation expectation due to supply chain bottlenecks, rising commodity prices and rising input costs dampened real economic growth prospects especially as central banks began to pivot towards tighter financing conditions - transitioning from quantitative easing (QE) and accommodative monetary policy, to quantitative tightening (QT) with possibilities of multiple interest rate hikes. Consequently, the International Monetary Fund (IMF) in its "World Economic Outlook January 2022 Forecast" reported real GDP growth of 5.9 percent in 2021, a healthy recovery from the (3.1) percent slump in 2020. In its outlook for 2022, it expects growth to taper from 5.9 percent in 2021 to 4.4 percent due to rising prices, quantitative tightening and higher interest rates.

On the domestic stage, the local economy continued its strong momentum from the pandemic related economic slump recorded in 2020. The latest Ghana Statistical Service (GSS) economic print revealed that real GDP growth for the first three quarters of 2021 averaged 5.3 percent, compared with an average contraction of (0.6) percent recorded in the same period of 2020. Whilst, non-oil GDP growth averaged 6.9 percent against a contraction of (0.3) percent over the same comparative period. Even more encouraging from the growth narrative was the fact that economic growth was broad-based with the agricultural sector and services sector growing by an average of 9.2 percent and 13.4 percent respectively. The industrial sector on the other hand continued to drag overall growth with a contraction of (2.0) percent during the said period.

A number of idiosyncratic and market related risk elements heightened during the course of the year which in effect could slow Ghana's path to sustained economic recovery. Lackluster fiscal revenue growth combined with increased public expenditure is driving the country's debt to unstainable levels with public debt to GDP tipping the 80 percent mark. Increasing financing risk due to the high debt and interest burden was felt in the rates and currency market with spreads on the country's Eurobonds widening to distress territory, north of 10 percent. Despite the local currency appreciating in the first quarter of the year by 0.55 percent against the US Dollar, it ended the year losing (4.1) percent of its value.

Developments in the domestic interest rate market showed mixed results across various tenures on the yield curve. Short term treasury rates continued to be supported by increased structural liquidity during the year under review as yields declined despite the persistent upward movement in prices as measured by the consumer price index. The 91-day, 182-day, and 364-day treasury security declined by 1.59 percent, 0.94 percent and 0.52 percent respectively to settle at 12.49 percent, 13.19 percent and 16.46 percent respectively. On the other hand, rates on the 2 year and 5 year bonds increased by 1.25 percent 1.15 percent to settle at 19.75 percent and 21 percent respectively with other longer tenures remaining range bound with little to no movement.

With regards to risk assets, a rebound in investor confidence underpinned by steady increase in economic activity and a return to robust real GDP growth propelled the local bourse to a 43.66 percent gain during full year 2021 compared with loss of (3.98) percent in full year 2020. Total market capitalization of the Ghana Stock Exchange (GSE) at the end of December 2021 was GHS 64.5 billion, representing a growth of 18.61 percent.

INVESTMENT REPORT

Indeed, for all the economic disruption this virus has caused - individuals, business leaders and governments have learnt to pivot through the chaos aided by the adoption of technology and digital trends. The resiliency of the Ghanaian continues to be the pride of the nation!

Statement of Investment Principles

We the Trustees attest that Scheme funds have been invested with the objective of obtaining safe and fair returns in accordance with National Pensions Act, 2008 (Act 766). We confirm that there has been full compliance with prohibitions on investments which include but are not limited to, use of Pension Fund assets as collateral, investing outside maximum allowable limits, investing outside the scope of Assets stipulated by the Investment Guidelines and investing in securities issued by any issuer for which there exists a conflict of interest.

Particulars of Investment Policy

The Cedar Pension Scheme is a master-trust scheme made up of three investment packages (investment plans) namely Moderately Aggressive, Moderately Conservative and Conservative Portfolio. These investment plans are underlined by segregated asset class-based constituent fund namely; Equity, Government Bond, Alternative assets and Income and Credit Constituent Funds.

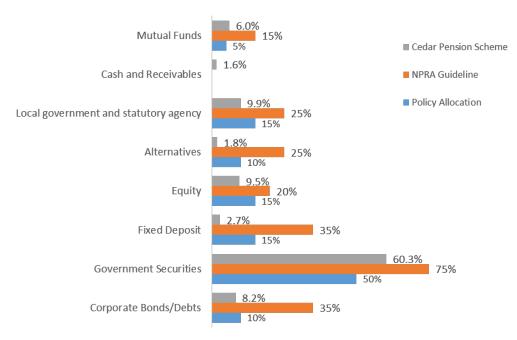
Cedar Pension Scheme return objective are therefore to achieve a stable real return of 5% and/or attain a return that exceeds the 364 days Government Paper return on a rolling 5 year basis. Below is the strategic global asset allocation of the scheme:

Asset Class	Policy Allocation	Control Ranges (%)
Corporate bonds & debts	10%	+10% to -5%
Government notes & bonds	45%	+10% to -10%
Treasury bills	5%	+10% to -5%
Fixed deposit	15%	+5% to -10%
Equity	15%	+5% to -7.5%
Alternative investments	10%	+5% to -5%
Local government and statutory agency	15%	-5%
Mutual fund	5%	+5% to -5%

Investment Allocation

Asset	Maximum Allocation(%)	Actual Allocation(%)	Investment Income Earned (GH¢)	2021 Year End Value (GH¢)	2020 Year End Value (GH¢)
Government Securities	70%	60%	33,454,423	3,201,955,118	163,099,110
Corporate Bonds/REITS	35%	8%	3,136,140	27,433,629	10,288,735
Money Market	35%	3%	1,273,789	9,006,084	14,926,018
Local Gov't & Stat. Agency Securities	15%	10%	6,842,733	33,250,665	31,433,128
Open and Closed Ended Funds	15%	6%	2,032,754	20,057,064	5,316,153
Alternative Investments	5%	2%	1,321,090	5,948,968	1,811,655
Listed Equities	20%	9%	9,477,343	31,901,403	18,605,169
Cash		2%	430,151	5,371,291	2,438,649
TOTAL		100%	57,968,423	334,924,222	264,473,141

Actual Allocations Compared With Policy Allocations

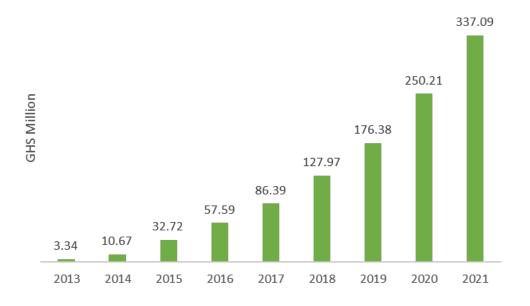


Portfolio Execution and Investment Performance

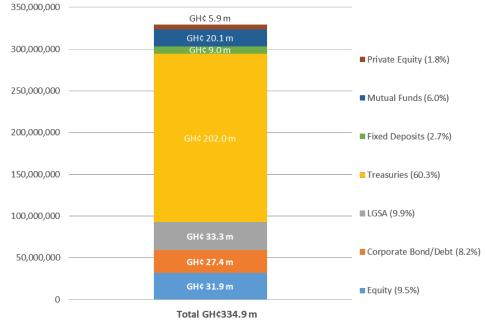
The table highlights our significant increase in our Treasury Securities allocation, whiles we cut back in our bank fixed deposit exposures as compared to the prior year. The increase in Treasuries was because of its safe haven status, particularly during the height of the pandemic. We strategically increased our in equities especially in companies we believed were undervalued despite the general rally in stocks in 2021.

Asset Class	Q1-2021	Q2-2021	Q3-2021	Q4-2021
Equity	19,364,817	22,618,520	27,938,486	31,901,403
Corporate Bond/Debt	12,870,425	19,041,125	23,319,377	27,433,629
LGSA	45,584,035	36,074,005	37,476,923	33,250,665
Treasury Notes/Bonds	267,694,222	181,281,653	184,229,145	201,955,118
Cash and Receivables	13,194,594	11,237,931	19,344,757	5,371,291
Fixed deposits	9,801,514	7,575,068	12,459,860	9,006,084
Collective investment schemes	18,775,951	17,246,110	18,825,822	20,057,064
Private Equity	151,883	1,208,406	-	5,948,968
Total	387,437,441	296,282,817	323,594,370	334,924,222

Strong Net Asset Growth since Inception



Diversified Assets Reflect Our Asset Mix Strategy





Investment Management Mandates

The Cedar Pension Scheme assets are invested to reflect segregated asset class based constituent funds namely; Equity Fund, Government Bond Fund and Income plus Credit Fund. This strategy is designed to improve investment returns within an asset class and to optimize efficiency in management of assets. The arrangements for segregated management of the scheme's assets, as at December 31, 2021, are set out below

Financials

Constituent Fund	Fund Manager	Market Value (GH¢)	% of the Fund
Government Bond Constituent Fund	Databank Asset Management Ltd	152,883,497	46.91%
Income and Credit Fund	Stanbic Investment Management Service Ghana Ltd.	92,511,265	28.38%
Equity Constituent Fund	IC Asset Manager Ltd.	39,344,284	12.07%
Alternative Assets Constituent Fund	Stanbic Investment Management Service Ghana Ltd.	2,540,026	0.78%
CAL Constituent Bond Fund	CAL Asset Managers	38,646,610	11.86%

Constituent Funds Bond Fund

	Maturity	Target Allocation	Lower Limit	Upper Limit
Treasury Bonds/Notes	>2- 10 Years	100%	78%	122%
Portfolio Total		100%	78%	122%

Tactical Allocation

Asset Class	Maturity	Target Allocation	Lower Limit	Upper Limit
Money Market Securities	1 – 270 days	10%	0%	15%

Money Market Fund

Asset Class	Target Allocation	Lower Limit	Upper Limit
Government Securities (up to 1 Tenor)	17%	0%	50%
Money Market Securities	50%	17%	67%
Corporate Notes & Bond (2-10 Years)	33%	17%	67%
Portfolio Total	100%	33%	183%

Tactical Allocation

Asset Class	Maturity	Target Allocation	Lower Limit	Upper Limit
Government Notes & Bonds	1-5yrs	5%	0%	10%

Equity Fund

Asset Class	Target Allocation	Lower Limit	Upper Limit
Government Notes & Bonds	100%	50%	133%

Equity and Balanced Mutual Fund	30%	0%	40%
Money Market	10%	0%	10%

Performance of Investment Packages

The Cedar Pension Scheme net return for 2021 was 18.01% at the global level, outperforming inflation by 8.01%. This returns however is different from what is reflected in member's accounts. The Fund applies life cycle investing strategy where members are allocated to different investment packages based on their age. Clearly, investment needs and appetite towards risks tend to differ with age. The scheme has therefore been designed to place younger members in more aggressive portfolios with automatic shift to conservative portfolios as they approach retirement. This is best practice globally for Defined Contribution investing and we at Axis are proud to lead the industry in the application of this strategy since inception in 2012. The NPRA has adopted this practice for industry-wide implementation by all pension schemes in the new guidelines for investments.

Retirement Plan Membership

Retirement Plan	Growth Retirement Plan	Moderate Retirement Plan	Preservation Retirement Plan
Age Range	<40 years	40-49years	>50 years

Cedar Pension Scheme Historical Performance

Retirement Plans against Benchmarks	2021 Annualized	3-Years CAGR	5-Years CAGR	Since inception CAGR	Cumulative Returns Since Inception
Growth Portfolio Retirement Plan	17.70%	14.99%	15.64%	18.19%	350%
Moderate Portfolio Retirement Plan	18.67%	16.60%	17.04%	19.81%	409%
Preservation Portfolio Retirement Plan	18.22%	16.86%	17.39%	20.73%	445%
Average Scheme's Return	18.01%	16.13%	16.73%	19.76%	407%
Inflation Benchmark	10.00%	9.54%	10.16%	12.45%	187%
US Dollar	4.09%	6.56%	6.70%	13.51%	213%

Outlook & Portfolio Strategy

With the official forecast from the treasury pinning domestic real GDP growth for 2022 at 5.8 percent, Ghana is expected to maintain its growth momentum. The outlook was reinforced by the IMF in its "Regional Economic Outlook Sub-Saharan Africa October 2021 report" as it forecasts the Ghanaian economy to grow by 6.2 percent in 2022. Despite the positive outlook, we are of the base opinion that recent price pressures, the sharp deterioration of the local currency, rising debt levels and tighter financing conditions present enormous tail risk to the growth outlook.

Full year 2021 was a test of resiliency – with many economies and markets returning to positive growth territory after the uncertainty caused during the heights of the pandemic. In 2022, rising inflation geopolitical tensions, tighter external financing conditions and a persistent global pandemic are minefields institutional investors have to navigate. Nonetheless, 2022 has a strong foundation for what we hope will be a vibrant cycle powered by stronger growth and structural reforms.

Our goal remains the same which is to build a portfolio that will remain resilient in any economic and business cycle whilst we look to take tactical advantage of any dislocation in asset prices. In this regard and within our mandate, Government of Ghana intermediate term notes shall continue to dominate our total portfolio. We believe that segment of the yield curve offers a healthy risk adjusted return whilst being liquid enough to support our portfolio management strategy. The fund shall opportunistically pick up yields on government bonds to enhance portfolio return.

Downside risk to the local currency is heightened by the country's fiscal and debt positon. In addition, taking into cognizance the hawkish pivot of the US FED, and increasing geopolitical tensions, emerging market assets may experience periods of volatility and that will present opportunity to gain exposure to Ghana's Eurobond at favorable prices. We shall over time expose about 10% of our portfolio to this asset class as it provides a hedge against the perennial currency depreciation and an opportunity for good foreign currency denominated income via coupon payments. Furthermore, we are increasingly looking for opportunities to build-up exposure in real assets through exchange traded funds (ETFs) as a diversifier to the portfolio and a hedge to supply shocks caused by geopolitical events. This asset class also has the added benefit of acting as a hedge to local currency depreciation because the underlying assets are quoted in hard currency.

We remain very cautious about the general credit environment and will not add much exposure to our credit or corporate bond portfolio. We will evaluate our current corporate credit holdings individually and cut back significantly when credit conditions among issuers deteriorate substantially.

We will maintain our holdings in equities in line with our strategic asset allocation. In equities, our preference are companies with resilient balance sheet, generating consistently high returns on equity, leaders in their industry and selling at a discount compared with peers. We believe the general stock market is under-valued and will not turn down an opportunity to buy great companies with exceptional management at favorable prices.

Statement of Trustees Responsibilities

The National Pensions Act, 2008 (Act 766) requires the Trustees to prepare financial statements for each financial year which gives a true and fair view of the financial transactions of the Scheme for the year and of the disposition at year end of its assets and liabilities. It also requires the Trustees to ensure that the Scheme keeps proper accounting records which disclose with reasonable accuracy at any time the financial position of the Scheme. They are also responsible for safeguarding the assets of the Scheme.

The Trustees are responsible for the preparation of financial statements that give a true and fair view in accordance with International Financial Reporting Standards and the requirements of the National Pensions Act, 2008 (Act 766) and the Occupational and Personal Pension (General) Regulations, 2011 (L.I. 1990). The Trustees have instituted appropriate internal controls to avert cases of fraud or error from which material misstatements may arise.

The Trustees accept responsibility for the annual financial statements, which have been prepared using appropriate accounting policies supported by reasonable and prudent judgments and estimates, in conformity with International Financial Reporting Standards and in the manner required by the National Pensions Act, 2008 (Act 766) and the Occupational and Personal Pension (General) Regulations, 2011 (L.I. 1990). The Trustees assert that the financial statements give a true and fair view of the state of the financial affairs of CEDAR PENSION SCHEME.

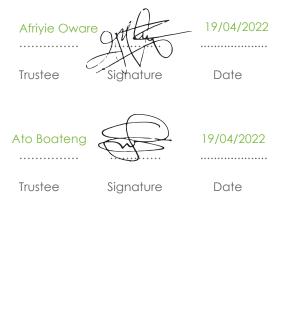
Statutory Requirements

The Trustees have complied with the requirements of the National Pensions Act, 2008 (Act 766), Regulations made under it, Guidelines and Board Directives that have been issued.

Auditor

John Kay and Co have been with the Scheme since 1st September, 2013 and have expressed their willingness to continue in office as Auditors of the Scheme.

ON BEHALF OF THE BOARD OF TRUSTEES



INDEPENDENT AUDITOR'S REPORT TO THE MEMBERS OF CEDAR PENSION SCHEME

Opinion

We have audited the accompanying financial statements of Cedar Pension Scheme, which comprise Statement of Net Assets available for benefits as at 31st December, 2021, and the Statement of Changes in Net Assets available for benefits and Statements of Cash Flows for the year ended and notes to the financial statements, which include a summary of significant accounting policies and other explanatory notes, as set out on pages 19 to 35.

In our opinion, the financial statements give a true and fair view of the financial position of the Scheme at 31 December 2021 and its financial performance and cash flows for the year then ended in accordance with International Financial Reporting Standards and in the manner required by the National Pensions Act, 2008 (Act 766) and the Occupational and Personal Pension (General) Regulations, 2011 (L.I. 1990).

Basis for Opinion

We conducted our audit in accordance with International Standards on Auditing (ISAs). Our responsibilities under those standards are further described in the Auditor's Responsibilities for the Audit of the Financial Statements section of our report. We are independent of the fund in accordance with the International Code of Ethics for Professional Accountants (including International Independence Standards) issued by the International Ethics Standards Board for Accountants (IESBA) and we have fulfilled our other ethical responsibilities in accordance with the Code. We believe that the audit evidence we have obtained is sufficient and appropriate to provide a basis for our opinion.

Responsibilities of the Trustees for the Financial Statements

The Trustees are responsible for the preparation of the financial statements that give a true and fair view in accordance with International Financial Reporting Standards and the requirements of the National Pensions Act, 2008 (Act 766) and the Occupational and Personal Pension (General) Regulations, 2011 (L.I. 1990), and for such internal

control as management determines is necessary to enable the preparation of financial statements that are free from material misstatement, whether due to fraud or error. The Trustees are also responsible for overseeing the Scheme's financial reporting process.

In preparing the financial statements, the Trustees are responsible for assessing the Scheme's ability to continue as a going concern, disclosing, as applicable, matters related to going concern and using the going concern basis of accounting unless management either intends to liquidate the Scheme or to cease operations, or has no realistic alternative but to do so.

Auditor's Responsibilities for the Audit of the Financial Statements

Our objective is to obtain reasonable assurance about whether the financial statements as a whole are free from material misstatement, whether due to fraud or error, and to issue an auditor's report that includes our opinion. Reasonable assurance is a high level of assurance, but is not a guarantee that an audit conducted in accordance with ISAs will always detect a material misstatement when it exists. Misstatements can arise from fraud or error and are considered material if, individually or in the aggregate, they could reasonably be expected to influence the economic decisions of users taken on the basis of these financial statements.

As part of an audit in accordance with ISAs, we exercise professional judgment and maintain professional skepticism throughout the audit. We also:

• Identify and assess the risks of material misstatement of the financial statements, whether due to fraud or error, design and perform audit procedures responsive to those risks, and obtain audit evidence that is sufficient and appropriate to provide a basis for our opinion. The risk of not detecting a material misstatement resulting from fraud is higher than for one resulting from error, as fraud may involve collusion, forgery, intentional omissions, misrepresentations, or the override of internal control.

Auditor's Responsibilities for the Audit of the Financial Statements (Cont'd)

• Obtain an understanding of internal control relevant to the audit in order to design audit procedures that are appropriate in the circumstances, but not for the purpose of expressing an opinion on the effectiveness of the Funds internal control.

• Evaluate the appropriateness of accounting policies used and the reasonableness of accounting estimates and related disclosures made by management.

• Evaluate the overall presentation, structure and content of the financial statements, including the disclosures, and whether the financial statements represent the underlying transactions and events in a manner that achieves fair presentation.

• Conclude on the appropriateness of management's use of the going concern basis of accounting and, based on the audit evidence obtained, whether a material uncertainty exists related to events or conditions that may cast significant doubt on the Fund's ability to continue as a going concern. If we conclude that a material uncertainty exists, we are required to draw attention in our auditor's report to the related disclosures in the financial statements or, if such disclosures are inadequate, to modify our opinion. Our conclusions are based on the audit evidence obtained up to the date of our auditor's report. However, future events or conditions may cause the Fund to cease to continue as a going concern.

•Obtain sufficient appropriate audit evidence regarding the financial information of the Fund or its activities to express an opinion on the financial statements. We are responsible for the direction, supervision and performance of the audit. We remain solely responsible for our audit opinion. We communicate with those charged with governance regarding, among other matters, the planned scope and timing of the audit and significant audit findings, including any significant deficiencies in internal control that we identify during our audit.

Key Audit Matter

In accordance with ISAs, this part of our report is intended to describe the matters communicated with those charged with governance that we have determined, in our professional judgment, were most significant in the audit of the financial statements.

1. Income Recognition

The Scheme generates income largely from the investment of the assets of the scheme made up of members' contributions as well as the undistributed portion of the assets of the scheme brought forward from the previous accounting period. Some of these investments straddles the end of the accounting year under review and hence a key consideration for the appropriate recognition of the income of the scheme is the cut-off date. The income of the scheme for the year should be recognized only if they accrue or are derived during the year up to and including the year end date, being 31 December 2021. Income that accrues beyond this date should be recognized in the following accounting year.

To ensure that in recognizing income, the cut-off date have been taken into consideration, the audit team performed the following procedures:

1. Reviewed the design and implementation of the scheme's income recognition procedure to determine the adequacy of controls over the scheme's investment valuation procedures and income recognition at the year-end;

2. Obtained evidence of the existence and accuracy of interest income thereon of a sample of significant investments whose maturity dates are after the year-end by reviewing their particulars and re-computing the expected year-end interest income; and

3. Evaluated the adequacy of the accounting policies and the disclosures on income recognized in the scheme's statement of changes in net assets available for the benefits.

2. Impact of COVID-19

The COVID-19 Global Pandemic had an impact on almost all sectors of the economy within which the scheme operates during the year under review. For the purposes of ensuring that amounts and disclosures made in the financial statements show a true and fair view, having had regard to the effect of the pandemic, management was expected to reassess the assumptions and judgments underlying estimates made and their related disclosures, and to recognize an expected credit loss or an impairment of assets where as a result of the pandemic, such a loss or impairment must be recognized in accordance with the International Financial Reporting Standard.

The audit team performed the following procedures to ensure that the effect of the pandemic have been taken into consideration in preparing the financial statements:

1. Assessed the level of compliance with the policies and directives from Government of Ghana and National Pensions Regulatory Authority on the pandemic which are applicable to the operations of the scheme;

2. Reviewed the credit risk assessment of the scheme's assets as a result of COVID-19 and reviewed the adequacy procedures performed to determine the impairment provisions made; and

3. Re-performed the procedures to determine the accuracy of the level of expected credit losses and impairments recognized in the financial statements.

Report on Other Legal and Regulatory Requirements

Compliance with the requirements of Section 137 of the Companies Act, 2019 (Act 992) of Ghana

We have obtained all the information and explanations which, to the best of our knowledge and belief, were necessary for the purpose of our audit. In our opinion, proper books of accounts have been kept by the Fund so far as it appears from our examination of those books.

This audit opinion is signed by:

GILBERT LOMOFIO (P/No-ICAG/P/1417)

For and on behalf of John Kay & Co. (ICAG/F/2022/128) Chartered Accountants Accra.

John Hay to 2022

CEDAR PENSION SCHEME Financial Statements for the year ended 31st December 2021

STATEMENT OF NET ASSETS AVAILABLE FOR BENEFITS AS AT 31ST DECEMBER, 2021

	Note	2021 GH¢	2020 GH¢
ASSETS Bank Balance Investments Held at Amortized Cost Fair Value Through Profit and Loss Receivables	4 5 6 7	5,371,291 271,645,496 57,907,435 3,310,204	2,438,649 219,746,991 25,732,977 5,746,079
TOTAL ASSETS		338,234,426	253,664,696
LIABILITIES Administrative Expenses Payable Benefits Payable Other Payables TOTAL LIABILITIES	8 16 14	608,898 332,997 206,197 1,148,092	498,368 2,406,166 545,535 3,450,069
TOTAL ASSETS LESS LIABILITIES		337,086,334	250,214,627
Represented By: NET ASSETS AVAILABLE FOR BENEFITS		337,086,334	250,214,627

The Financial Statements on pages 22 to 35 were approved by the Trustees on and were signed on their behalf by:

ON BEHALF OF THE BOARD OF TRUSTEES

Afriyie Oware Trustee

Ato Boateng

Trustee

nature

19/04/2022 Date

19/04/2022 Date

CEDAR PENSION SCHEME Financial Statements for the year ended 31st December 2021

STATEMENT OF CHANGES IN NET ASSETS AVAILABLE FOR BENEFITS FOR THE YEAR ENDED 31ST DECEMBER, 2021

	Note	2021 GH¢	2020 GH¢
DEALINGS WITH MEMBERS Contributions Benefits	9 10	43,950,683 (12,308,523)	62,637,740 (8,866,034)
Net Additions from Dealings with Members		31,642,160	53,771,706
RETURNS ON INVESTMENTS Investment Income Brokerage Fees/Commissions Impairment Loss	11 15	49,383,816 (73,118) (148,762)	34,823,812 (37,462) (9,884,156)
Net Investment Income		49,161,936	24,902,194
Net Gains / (Losses) on Investment Income	12	12,335,144	(555,222)
Administrative Expenses	13	6,267,533	4,288,014
Increase (Decrease) In Net Assets For The Year		86,871,707	73,830,664

CEDAR PENSION SCHEME Financial Statements for the year ended 31st December 2021

STATEMENT OF MOVEMENT IN NET ASSETS AVAILABLE FOR BENEFITS FOR THE YEAR ENDED 31ST DECEMBER, 2021

	Note	2021 GH¢	2020 GH¢
Net Assets Available For Benefits As At 1st January		250,214,627	176,383,963
Increase (Decrease) In Net Assets For The Year		86,871,707	73,830,664
Net Assets Available For Benefits As At 31st December	17	337,086,334	250,214,627



CEDAR PENSION SCHEME ANNUAL REPORT & FINANCIAL STATEMENTS FOR 2021

20

AXIS PENSION PLAN Financial Statements for the year ended 31st December 2021

STATEMENT OF CASH FLOWS FOR THE YEAR ENDED 31ST DECEMBER, 2021

	2021 GH¢	2020 GH¢
Increase (Decrease) in Net Assets for the Year Adjusted for: Investment Income (Non-Cash)	86,871,707 (10,621,390)	73,830,664 (10,203,886)
CASH FLOWS FROM OPERATING ACTIVITIES		
Increase/(Decrease) in Benefits. Payable Increase/(Decrease) in Admin Exp. Payable Increase/(Decrease) in Other Payables Increase/(Decrease) in Receivables	(2,073,169) 110,530 (339,338) 2,435,875	2,368,633 180,633 518,102 (2,764,238)
Net Cash Generated from Operating Activities	76,384,215	63,929,908
CASH FLOWS FROM INVESTING ACTIVITIES		
Purchase of Treasury Bonds Purchase of Treasury Bills - Purchase of Ordinary Shares Purchase of Money Market Securities Purchase of Corporate Bonds Purchase of Units in Open / Close Ended Funds Purchase of LGSA Securities	(88,120,202) - (9,819,961) (29,523,372) (14,270,447) (13,593,000) (10,861,582)	(66,184,793) (3,339,906) (9,949,705) (38,573,792) (7,934,517) (1,338,840) (13,224,859)
Proceeds from Disposal of Treasury Bonds Proceeds from Disposal of Treasury Bills Proceeds from Disposal of Ordinary Shares Proceeds from Disposal of Money Mkt Sec Proceeds from Disposal of Corporate Bonds Proceeds from Disposal of Units of Open/Closed End Funds Proceeds from Disposal of LGSA Securities	39,563,813 2,305,330 1,258,454 35,857,412 2,168,870 750,201 10,832,911	17,841,930 4,623,807 136,183 39,559,730 10,599,310 104,373 3,857,105
Net Cash Used in Investing Activities	(73,451,573)	(63,823,974)
Net Increase (Decrease) in Cash and Cash Equivalents	2,932,642	105,934
Cash and Cash Equivalents as at 1st January	2,438,649	2,332,715
Cash and Cash Equivalents as at 31st December	5,371,291	2,438,649

NOTES TO THE FINANCIAL STATEMENTS FOR THE YEAR ENDED 31ST DECEMBER 2021

1. SCHEME INFORMATION

The Scheme is a defined Contribution Scheme which provides Lump Sum benefits on Retirement and such other ancillary benefits to members who meet the qualifying conditions stipulated under the National Pensions Act, 2008 (Act 766). Axis Pension Trust Ltd is the sponsor of the Axis Pension Plan. As at the date of reporting, the number of members of Axis Pension Plan is 38,912.

2. BASIS OF PREPARATION

2.1 Statement of Compliance

The Financial Statements of the Scheme have been prepared in accordance with International Financial Reporting Standards (IFRS) and in compliance with the National Pensions Act, 2008 (Act 766), the Occupational and Personal (General) Regulations 2011 (L.I. 1990) and relevant Guidelines.

2.2 Basis of Measurement

The Financial Statements are prepared under the historical cost convention, as modified by the revaluation of certain financial instruments. The actuarial present value of pensions and other future benefits of the Scheme are not applicable to these Financial Statements.

2.3 Use of Estimates and Judgment

The preparation of financial statements in conformity with IFRS requires management to make judgment, estimates and assumptions that affect the application of policies and reported amounts of assets, liabilities, income and expenses. The estimates and the associated assumptions are based on historical experience and other factors that are believed to be reasonable under the circumstances, the results of which form the basis of making the judgment about carrying values of assets and liabilities that are not readily apparent from other sources. Actual results may differ from these estimates.

2.4 Estimates and assumptions

The key assumptions concerning the future and other key sources of estimation uncertainty at the balance sheet date, that have a significant risk of causing a material adjustment to the carrying amounts of assets and liabilities within the next financial year are discussed below.

(i) Quoted Investments

The financial assets at fair value through profit or loss are determined by reference to their quoted bid price at the reporting date. Changes in market values are recognised in the Statement of Changes in Net Assets Available for Benefits.

(ii) Cash and Cash Equivalents

The fair value of cash and cash equivalents approximates their carrying values.

(iii) Non-Derivative Financial Liabilities

Fair value, which is determined for disclosure purposes, is calculated on the present value of future principal and interest cash flows, discounted at the market rate of interest at the reporting date. Instruments with maturity period of 6 months are not discounted as their carrying values approximate their fair values.

2.5 Fair value of Financial Instruments

The framework for measuring fair value provides a fair value hierarchy that prioritizes the inputs to valuation techniques used to measure fair value. The hierarchy gives the highest priority to unadjusted quoted prices in active markets for identical assets or liabilities (level 1) and the lowest priority to unobservable inputs (level 3). The three levels of the fair value hierarchy under IFRS 13 are described as follows:

Level 1 Inputs to the valuation methodology are unadjusted quoted prices for identical assets or liabilities in active markets that the Scheme has the ability to access.

Level 2 Inputs to the valuation methodology include:

• quoted prices for similar assets or liabilities in active markets;

• quoted prices for identical or similar assets or liabilities in inactive markets;

• Inputs other than quoted prices that are observable for the asset or liability;

• Inputs that are derived principally from or corroborated by observable market data by correlation or other means.

If the asset or liability has a specified (contractual) term, the level 2 input must be observable for substantially the full term of the asset or liability.

Level 3 Inputs to the valuation methodology are unobservable and significant to the fair value measurement.

2.6 Comparatives

Where necessary, comparative figures have been adjusted to conform to changes in presentation in the current year.

3. SIGNIFICANT ACCOUNTING POLICIES

The significant accounting policies applied in the preparation of the financial statements are set out below.

3.1 Functional and Presentation Currency

The financial statements are presented in Ghana Cedis (GH¢), which is the Scheme's functional and presentation currency. Foreign currency transactions are translated into the functional currency using the exchange rates prevailing at the dates of the transactions. Monetary assets and liabilities denominated in foreign currencies are translated at the functional currency rate of exchange ruling at the end of the reporting period. Foreign exchange gains and losses resulting from the settlement of such transactions and from the translation at year-end exchange rates of monetary assets and liabilities denominated in foreign currencies are recognized in the Statement of changes in net assets.

3.2 Contributions

Contributions are recognized in the period in which they fall due. The Contributions are in compliance with rates as per the National Pensions Act, 2008 (Act 766) and the Scheme Governing Rules.

3.3 Benefits

Benefits are recognized in the period in which they fall due. Benefits represent all valid benefit claims paid/payable during the year in compliance with the National Pensions Act, 2008 (Act 766) and the Scheme Governing Rules.

3.4 Investment Income

Dividend Income from investments is recognized when the shareholders' right to receive payment has been established. Interest income is accrued on a time basis by reference to the principal outstanding and the effective interest rate applicable.

3.5 Financial Assets

The Trustees determine the classification of Financial Assets of the Scheme at initial recognition. Financial Assets are classified as follows:

a. Financial Assets at Fair Value through Profit or Loss

Fair value through profit or loss is the classification of instruments that are held for trading or for which the entity's business model is to manage the financial asset on a fair value basis i.e. to realise the asset through sales as opposed to holding the asset to collect contractual cash flows. Upon initial recognition as financial asset or financial liability, it is designated by the Trustees at fair value through profit or loss except for investments that do not have a quoted market price in an active market, and whose fair value cannot be reliably measured. The trustees have elected to classify all investments in equity under FVTP&L.

b. Investment Held at Amortised Cost

Investments held at amortised cost are non-derivative financial assets with fixed or determinable payments and fixed maturity. In determining the classification of financial assets to the above class, two test criteria are applied;

Business model test: The objective of the entity's business model is to hold the financial asset to collect the contractual cash flows (rather than to sell the instrument prior to its contractual maturity to realise its fair value changes).

Cash flow characteristics test: The contractual terms of the financial asset give rise on specified dates to cash flows that are solely payments of principal and interest (SPPI) on the principal amount outstanding. The Trustees have assessed the business model of the Pension Scheme and cash flow characteristics of its fixed income investments and elected to classify all fixed income instruments under amortised cost.

c. Initial Recognition of Financial Asset

Purchase and sales of financial assets held at fair value through profit or loss and liabilities are recognized on the date the Trustees commit to purchase or sell the asset. Financial assets are initially recognized at fair value plus directly attributable transaction costs, except for financial assets at fair value through profit or loss.

d. Subsequent Measurement of Financial Asset

Financial Assets classified as fair value through profit or loss are subsequently measured at fair value with the resulting changes recognized in the Statement of Changes in Net Assets.

e. De-recognition

Financial assets are derecognized when the right to receive cash flows from the financial assets has expired or where the Scheme has transferred substantially all risks and rewards of ownership. Any interest in the transferred financial assets that is created or retained by the Scheme is recognized as a separate asset or liability.

Financial liabilities are derecognized when the contractual obligations are discharged, cancelled or expired.

f. Amortized Cost Measurement

The amortized cost of a financial asset or financial liability is the amount at which the financial asset or liability is measured at initial recognition, minus principal repayment, plus or minus the cumulative amortization using the effective interest method of any difference between the initial amount recognized and the maturity amount, minus any reduction for impairment.

g. Identification and Measurement of Impairment

A financial asset or a group of financial assets are impaired using the "expected credit loss" model, where the Trustees calculate the allowance for credit losses by considering on a discounted basis the cash shortfalls it would incur in various default scenarios for prescribed future periods and multiplying the shortfalls by the probability of each scenario occurring. The allowance is the sum of these probability weighted outcomes.

The Expected Credit Loss Model (ECL) is used in the recognition of impairment losses. The ECL means that on the day an entity recognizes (enters into a an investment contract) a financial asset, it has to provide from day 1 credit losses up to 12 months expected credit loss even if the financial assets are not credit impaired. When the issuer's credit risk worsens due to some observed conditions, then a lifetime ECL must be booked.

Objective evidence that financial assets are impaired can include default or delinquency by a debt issuer and other observable data that suggests adverse changes in the payment status of the debt issuer.

The Trustees first assess whether objective evidence of impairment exists individually for financial assets that are individually significant, and individually or collectively for financial assets that are not individually significant. If the Trustees determine that no objective evidence of impairment exists for an individually assessed financial asset, whether significant or not, it includes the asset in a group of financial assets with similar credit risk characteristics and collectively assesses them for impairment. Assets that are individually assessed for impairment and for which an impairment loss is or continues to be recognized, are not included in a collective assessment of impairment.

24

Future cash flows in a group of financial assets that are collectively valuated for impairment are estimated on the basis of the historical loss experience for assets with credit risk characteristics similar to those in the Scheme. Historical loss experience is adjusted on the basis of current observable data to reflect the effects of current conditions that did not affect the period on which the historical loss experience is based, and to remove the effects of conditions in the historical period that do not exist currently. If, in a subsequent period, the amount of the impairment loss decreases and the decrease can be related objectively to an event occurring after the impairment was recognized, the previously recognized impairment loss is reversed by adjusting the allowance account. The amount of the reversal is recognized in the Statement of Changes in Net Assets.

f. Subsequent Measurement of Financial Asset

Available for Sale financial assets are subsequently measured at fair value with the resulting changes recognized in Statement of Movement in Net Assets Available for Benefits. The fair value changes on available for sale financial assets are recycled to the Statement of Changes in Net Assets when the underlying asset is sold, matured or derecognized. Financial Assets classified as fair value through profit or loss are subsequently measured at fair value with the resulting changes recognized in the Statement of Changes in Net Assets.

g. De-recognition

Financial assets are derecognized when the right to receive cash flows from the financial assets has expired or where the Scheme has transferred substantially all risks and rewards of ownership. Any interest in the transferred financial assets that is created or retained by the Scheme is recognized as a separate asset or liability.

Financial liabilities are derecognized when the contractual obligations are discharged, cancelled or expired.

h. Amortized Cost Measurement

The amortized cost of a financial asset or financial liability is the amount at which the financial asset or liability is measured at initial recognition, minus principal repayment, plus or minus the cumulative amortization using the effective interest method of any difference between the initial amount recognized and the maturity amount, minus any reduction for impairment.

i. Identification and Measurement of Impairment

The Trustees assess at each balance sheet date whether there is objective evidence that a financial asset or group of financial assets are impaired. A financial asset or a group of financial assets are impaired and impairment losses are incurred if, and only if, there is objective evidence of impairment as a result of one or more events that occurred after the initial recognition of the asset, and that loss event has an impact on the estimated future cash flows of the financial asset, or group of financial assets that can be reliably estimated.

Objective evidence that financial assets are impaired can include default or delinquency by a debt issuer and other observable data that suggests adverse changes in the payment status of the debt issuer. Impairment losses on available for sale financial assets are recognized by transferring the difference between the acquisition cost and the current fair value out of Net Assets in the Statement of Changes in Net Assets available for benefits.

The Trustees first assess whether objective evidence of impairment exists individually for financial assets that are individually significant, and individually or collectively for financial assets that are not individually significant. If the Trustees determine that no objective evidence of impairment exists for an individually assessed financial asset, whether significant or not, it includes the asset in a group of financial assets with similar credit risk characteristics and collectively assesses them for impairment. Assets that are individually assessed for impairment and for which an impairment loss is or continues to be recognized, are not included in a collective assessment of impairment.

Future cash flows in a group of financial assets that are collectively valuated for impairment are estimated on the basis of the historical loss experience for assets with credit risk characteristics similar to those in the Scheme. Historical loss experience is adjusted on the basis of current observable data to reflect the effects of current conditions that did not affect the period on which the historical loss experience is based, and to remove the effects of conditions in the historical period that do not exist currently. If, in a subsequent period, the amount of the impairment loss decreases and the decrease can be related objectively to an event

Future cash flows in a group of financial assets that are collectively valuated for impairment are estimated on the basis of the historical loss experience for assets with credit risk characteristics similar to those in the Scheme. Historical loss experience is adjusted on the basis of current observable data to reflect the effects of current conditions that did not affect the period on which the historical loss experience is based, and to remove the effects of conditions in the historical period that do not exist currently. If, in a subsequent period, the amount of the impairment loss decreases and the decrease can be related objectively to an event occurring after the impairment was recognized, the previously recognized impairment loss is reversed by adjusting the allowance account. The amount of the reversal is recognized in the Statement of Changes in Net Assets.

f. Subsequent Measurement of Financial Asset

Available for Sale financial assets are subsequently measured at fair value with the resulting changes recognized in Statement of Movement in Net Assets Available for Benefits. The fair value changes on available for sale financial assets are recycled to the Statement of Changes in Net Assets when the underlying asset is sold, matured or derecognized. Financial Assets classified as fair value through profit or loss are subsequently measured at fair value with the resulting changes recognized in the Statement of Changes in Net Assets.

g. De-recognition

Financial assets are derecognized when the right to receive cash flows from the financial assets has expired or where the Scheme has transferred substantially all risks and rewards of ownership. Any interest in the transferred financial assets that is created or retained by the Scheme is recognized as a separate asset or liability.

Financial liabilities are derecognized when the contractual obligations are discharged, cancelled or expired.

h. Amortized Cost Measurement

The amortized cost of a financial asset or financial liability is the amount at which the financial asset or liability is measured at initial recognition, minus principal repayment, plus or minus the cumulative amortization using the effective interest method of any difference between the initial amount recognized and the maturity amount, minus any reduction for impairment. i. Identification and Measurement of Impairment The Trustees assess at each balance sheet date whether there is objective evidence that a financial asset or group of financial assets are impaired. A financial asset or a group of financial assets are impaired and impairment losses are incurred if, and only if, there is objective evidence of impairment as a result of one or more events that occurred after the initial recognition of the asset, and that loss event has an impact on the estimated future cash flows of the financial asset, or group of financial assets that can be reliably estimated.

Objective evidence that financial assets are impaired can include default or delinquency by a debt issuer and other observable data that suggests adverse changes in the payment status of the debt issuer. Impairment losses on available for sale financial assets are recognized by transferring the difference between the acquisition cost and the current fair value out of Net Assets in the Statement of Changes in Net Assets available for benefits.

The Trustees first assess whether objective evidence of impairment exists individually for financial assets that are individually significant, and individually or collectively for financial assets that are not individually significant. If the Trustees determine that no objective evidence of impairment exists for an individually assessed financial asset, whether significant or not, it includes the asset in a group of financial assets with similar credit risk characteristics and collectively assesses them for impairment. Assets that are individually assessed for impairment and for which an impairment loss is or continues to be recognized, are not included in a collective assessment of impairment.

Future cash flows in a group of financial assets that are collectively valuated for impairment are estimated on the basis of the historical loss experience for assets with credit risk characteristics similar to those in the Scheme. Historical loss experience is adjusted on the basis of current observable data to reflect the effects of current conditions that did not affect the period on which the historical loss experience is based, and to remove the effects of conditions in the historical period that do not exist currently. If, in a subsequent period, the amount of the impairment loss decreases and the decrease can be related objectively to an event the previously recognized impairment loss is an outflow of resources will be required to settle reversed by adjusting the allowance account. the obligation and the amount can be reliably The amount of the reversal is recognized in the estimated. Where the obligation is expected to Statement of Changes in Net Assets.

Impairment losses on Available-for-Sale financial the nature of the provision. assets are recognized by transferring the difference between the amortized acquisition cost 3.7 Cash and Cash Equivalents and current fair value out of Net Assets to the Cash and cash equivalents as referred to in the Statement of Changes in Net Assets. When a Cash Flow Statement comprises, current and call subsequent event causes the impairment loss on accounts with banks. an Available-for-Sale financial asset to decrease, the impairment loss is reversed through the State- 3.8 Standards, Amendments and Interpretations ment of changes in net assets. However, any issued but not yet effective subsequent recovery in the fair value of an As at the end of the reporting period, there were recognized directly in Net Assets.

3.6 Provisions

Provisions are recognized when the Scheme has a present legal or constructive obligation as a

occurring after the impairment was recognized, result of past events; it is more likely than not that be settled over a period of years, the provision is discounted using a discount rate appropriate to

impaired Available-for-Sale financial asset is no new standards, amendments to standards and interpretations issued but yet to be effective for pension fund reporting.

4. BANK BALANCE

	2021 GH¢	2020 GH¢
Call Account	5,386,380	4,473,473
Total Bank Balance	5,386,380	4,473,473

5. INVESTMENTS HELD AT AMORTISED COST

	2021 GH¢	2020 GH¢
Treasury Notes	201,955,118	160,793,780
Corporate Bonds Treasury Bills	27,666,320	10,370,347 2,305,330
Fixed Deposits	- 9,006,084	14,926,018
Local Gov't and Statutory Agency Securities	33,250,665	31,433,128
Total Investments Held at Amortised Cost	271,878,187	115,952,480
Expected Credit Loss	(232,691)	(81,612)
Total Investments Held at Amortised Cost	271,645,496	219,746,991

6. FAIR VALUE THROUGH PROFIT AND LOSS

	2021 GH¢	2020 GH¢
Scancom Ghana Ltd	7,307,636	4,715,110
Benso Oil Palm Plantation Ltd	146,300	4,713,110
Standard Chartered Bank	331,560	266,386
Ecobank Ghana Ltd.	9,589,277	6,877,073
CAL Bank	3,129,794	1,078,411
Ghana Commercial Bank	78,600	81,000
Enterprise Group Ltd.	6,207,895	2,857,960
Mega African Capital Plc	463,540	514,280
Ghana Oil Company	1,141,664	940,932
Total Petroleum	1,872,224	149,840
Societe Generale	315,835	199,902
Fanmilk Ghana Ltd	831,428	203,245
Unilever Ghana Ltd	14,725	20,725
Oasis Africa Venture Capital Fund	5,948,968	1,811,655
Stanlib Income Fund	124,606	105,612
Stanlib Cash Trust Fund	38,288	33,627
Republic Bank Future Plan	458,178	389,741
Databank Balanced Fund	595,514	472,702
EDC Fixed Income Fund	8,520,032	
Omega Income Fund	2,043,199	2,043,199
Omega Equity Fund	884,766	884,766
Heritage Fund	91,828	91,828
Databank Mutual Fund	6,691,868	752,393
Galaxy Balanced Fund	608,785	542,285
Total Fair Value Through Profit and Loss	57,907,435	25,732,977
7. RECEIVABLES		
	2021 GH¢	2020 GH¢
Contribution Receivable for less than 30 days Other Receivables	3,310,204	3,045,692 2,700,387

Total Receivables

8. ADMINISTRATIVE EXPENSES PAYABLE

	2021 GH¢	2020 GH¢
NPRA Fees	91,451	70,493
Trustee (Administrator) Fees Payable	318,691	245,656
Pension Fund Manager Fees Payable	138,561	116,603
Pension Fund Custodian Fees Payable	49,882	49,376
Audit Fees Payable	10,313	16,240
Total Administrative Expenses Payable	608,898	498,368

3,310,204

5,746,079

9. CONTRIBUTIONS

	2021 GH¢	2020 GH¢
Contributions Received Contributions Receivable	36,454,388 3,310,204	29,350,199 3,045,692
Transfer In	4,186,091	1,049,276
Migrated Balance	4,100,071	29,192,573
Net Contribution	43,950,683	62,637,740
10. BENEFITS		
	2021	2020
	GH¢	GH¢
Lump Sum Benefit Paid	11,975,526	6,459,868
Lump Sum Benefit Payable	332,997	2,406,166
Total Benefits	12,308,523	8,866,034
11. INVESTMENT INCOME		
	2021	2020
	GH¢	GH¢
Interest on Treasury Bonds	32,449,153	23,628,034
Interest on Treasury Bills	270,410	283,038
Interest on Money Market Securities	1,273,789	2,694,946
Interest on Corporate Bonds	3,136,140	1,748,425
Interest on Local Gov't & Stat. Agency Sec.	6,917,792	5,568,798
Dividend Income	1,155,844	754,918
Interest on Bank Deposits	430,151	145,653
Other Income	3,750,537	-
Total Investment Income	49,383,816	34,823,812

Transact with us through our digital channels.

Call Center 030 273 8555

Avia Pension App Available on Google Play Store and App Store



USSD Short Code Dial *1860# and follow the prompts









12. GAINS / LOSSES ON INVESTMENT INCOME

	2021 GH¢	2020 GH¢
Gain / (Loss) in valuation of Ordinary Shares holdings	7,550,950	(1,183,164)
Gain/ (Loss) from disposal of Ordinary Share Investments	770,549	767
Gain / (Loss) from valuation of holdings in Open/Closed End Funds	1,898,112	202,828
Gain/ (Loss) from disposal of Open / Closed End Fund Investments	134,642	1,243
Gain / (Loss) in valuation of Treasury Bonds	293,612	367,654
Gain/(Loss) in disposal of Treasury Bonds	441,248	79,473
Gain/ (Loss) from Valuation of Private Equity	1,321,090	(24,023)
Gain/(Loss) in disposal of LGSA	(75,059)	-
Net Gains / (Losses) on Fair Value Through P/L	12,335,144	(555,222)
13. ADMINISTRATIVE EXPENSES		
	2021	2020
	GH¢	GH¢
Asset Based Fees		
NPRA Fees	949,747	664,611
Trustee (Administrator) Fees	3,359,574	2,345,160
Pension Fund Manager Fees	1,429,629	910,039
Pension Fund Custodian Fees	507,118	346,942
Audit Fees	21,465	21,262
Total Administrative Expenses	6,267,533	4,288,014

14. OTHER PAYABLES

	2021 GH¢	2020 GH¢
Unexplained Credit to Account	206,197	545,535
	206,197	545,535

15. IMPAIRMENT LOSS

	2021 GH¢	2020 GH¢
Charge Through P/L	148,762 148,762	9,884,156 9,884,156
16. BENEFITS PAYABLE		
	2021 GH¢	2020 GH¢
Lump Sum Benefit Payable	332,997 332,997	2,406,166 2,406,166



Call 030 273 8555 to access world-class retirement planning services today.

17. NET ASSETS AVAILABLE FOR BENEFITS

			2021
	Contribution	Net Investment Income	Total
	GH¢	GH¢	GH¢
Balance as at 1st January	170,312,046	79,902,581	250,214,627
Additions	43,950,683	55,229,547	99,180,230
Deductions	(12,308,523)	-	(12,308,523)
Balance as at 31st December	201,954,206	135,132,128	337,086,334

			2020
	Contribution	Net Investment Income	Total
	GH¢	GH¢	GH¢
Balance as at 1st January	116,540,340	59,843,623	176,383,963
Additions	62,637,740	20,058,958	82,696,698
Deductions	(8,866,034)	-	(8,866,034)
Balance as at 31st December	170,312,046	79,902,581	250,214,627

18. BROKERAGE FEES/COMMISSIONS

This refers to service charges assessed by brokers in return for handling the purchase or sale of securities on behalf of the Scheme.

19. FINANCIAL RISK MANAGEMENT, OBJECTIVES AND POLICIES

The Scheme has exposure to the following risks from its use of financial instruments:

- Asset/Portfolio/Credit risk
- Liquidity risk
- Market risk
- Operational risk

This note presents information on the Scheme's exposure to each of the risks, the Scheme's objectives, policies and processes for measuring and managing risk.

Risk Management framework

The Trustees have overall responsibility for the establishment and oversight of the Scheme's Risk Management framework. The Scheme's Risk Management policies are established to identify and analyze the risks faced by the Scheme, to set appropriate risk limits and controls, and to monitor risks and adherence to limits.

The Trustees, through the standards and procedures aims to develop a disciplined and constructive control environment, in which all Trustees understand their roles and obligations.

The Trustees are responsible for monitoring compliance with risk management policies and procedures, and for reviewing the adequacy of the risk management framework in relation to risks faced by the Scheme.

(a) Asset/Portfolio/Credit Risk

Credit risk is the risk that counterparties (i.e. financial institutions and companies) in which the Fund's assets are invested will fail to discharge their obligations or commitments to the Fund, resulting in a financial loss to the Fund.

The Fund's policy over credit risk is to minimise its exposure to counterparties with perceived higher risk of default by dealing only with counterparties that meets the standards set out in the NPRA guidelines and the Fund's investment policy statement

(b) Liquidity risk

Liquidity risk is the risk that the fund either does not have sufficient financial resources available to meet all its obligations and commitments as they fall due. The fund's approach to managing liquidity is to ensure that it will maintain adequate liquidity in the form of cash and very liquid instruments to meet its liabilities (including benefits) when due.

19. FINANCIAL RISK MANAGEMENT, OBJECTIVES AND POLICIES

Financial Assets	3 months or less (GH¢)	4 -6 Months (GH¢)	7 -12 Months (GH¢)	More than 12 Months (GH¢)
Fixed Deposits	6,633,408	1,072,865	-	1,299,811
Corporate Bond		1,004,822	1,529,130	24,899,677
Government Securities	3,951,825	2,103,041	20,508,650	175,391,602
LGSA	3,016,989		566,999	29,666,677
	13,602,222	4,180,728	22,604,779	231,257,767

31 December 2021:

The following are contractual maturities of financial liabilities:

31 December 2021:

Financial Assets	3 months or less (GH¢)	4 -6 Months (GH¢)	7 -12 Months (GH¢)	More than 12 Months (GH¢)
Benefit Payable	332,997	-	-	-
Administrative Expenses Payable	608,898	-	-	-
Other Payables	206,197	-	-	-
	1,148,092	-	-	-

(c) Market risk

Market risk is the risk that changes in market prices, such as interest rates on investments will affect the fund's income. The objective of market risk management is to manage and control market risk exposures within acceptable parameters, while optimising the return.

(d) Equity Price risk

Listed equity securities are susceptible to market price risk arising from uncertainties about future values of the investment securities. The Fund's policy over equity price risk is to minimize its exposure to equities and only deal with equities that meets the standards set out in the NPRA guidelines and the Fund's investment policy statement.

(e) Interest Rate risk

Interest risk is the risk that the fair value or future cash flows of a financial instrument will fluctuate because of changes in market interest rates. The investment managers advise the Trustees on the appropriate balance of the portfolio between equity, fixed rate interest, and variable rate interest investments. The Fund has no interest bearing liabilities.

(f) Operational risk

Operational risk is the risk of direct or indirect loss arising from a wide variety of causes associated with the Fund's processes, personnel, technology and infrastructure, and from external factors other than credit, market and liquidity risks such as those arising from legal and regulatory requirements and generally accepted standards of Fund behaviour. Operational risks arise from all of the Fund's operations and are faced by all pension schemes.

The Fund's objective is to manage operational risk so as to balance the avoidance of financial losses and damage to the Fund's reputation with overall cost effectiveness and to avoid control procedures that restrict initiative and creativity.

The primary responsibility for the development and implementation of controls to address operational risk is assigned to the administrator. This responsibility is supported by the development of following policies and standards;

- governing rules and trust deed;
- investment policy statement;
- requirements for the reporting of non-compliance with regulatory and other legal requirements;
- training and professional development;
- ethical and business standards;
- risk mitigation, including insurance where this is effective.

Compliance with the Fund governing rules is supported by a programme of annual reviews undertaken by the external auditor. The results of these reviews are discussed with Trustees.

20. TAX

Under Section 89 (1) of the National Pensions Act, 2008 (Act 766), the Scheme is exempt from income tax.

21. COMMITMENTS AND CONTINGENCIES

As at the date of reporting, there were no outstanding Commitments or contingencies.

22. EVENTS AFTER THE REPORTING PERIOD

Events subsequent to the balance sheet date are reflected in the financial statements only to the extent that they relate to the year under consideration and the effect is material. As at the end of the reporting period, there were no events after the reporting period that relate to the year under consideration

